
Whaley Thorns Primary School

Year 1 Autumn Planning 2023-2024





Our Reading Curriculum
























Theme: Myself and others

Concept: **Special**

Topic: Being Special

English

Reading

To listen to and discuss a wide range of fiction, non-fiction and poetry at a level beyond that at which pupils can read independently

To link what is read by/or read to pupils to their own experiences

To retell familiar stories in increasing detail.

To join in with discussions about a text, taking turns and listening

to what others say.

To discuss the significance of titles and events. To discuss word meaning and link new meanings to those

already known.

To begin to make simple inferences. To predict what might happen on the basis of what has been

To listen to, appreciate and recite simple poems and rhymes by heart.

Recognise and join in with predictable phrases.

To write sentences starting with a capital letter and ending with a full stop

To use capital letters for the names of people, places, the days of the week (proper nouns) and the personal pronoun 'I'.

To separate words with finger spaces.

To recognise exclamations and use exclamation marks

To ask questions and use question marks.

To introduce, identify, use and understand the function of verbs, nouns and adjectives.

To use adjectives to create simple noun phrases.

To introduce conjunction as a joining word.

To join words and clauses using the conjunction 'and'

To understand what a simple sentence is, identify simple sentences when reading and writing, write simple sentences and to change a simple sentence into a compound sentence by adding the conjunction 'and'

To plan writing by:

Verbally retelling/ drawing events/ideas.

Identifying key words and new vocabulary

To sequence sentences to form short narratives or recounts, including non-

To re-read own sentence/s to check it makes sense

To edit sentence/s to correct simple errors.

To share what has been written with the teacher or other pupils, with a

To read own writing aloud and clearly enough to be heard by peers and the

To produce a final draft of a piece of writing.

All letters of the alphabet and the sounds which they most commonly represent

Consonant digraphs which have been taught and the sounds which they represent.

Vowel digraphs which have been taught and the sounds which they represent.

The process of segmenting spoken words into sounds before choosing graphemes to represent

Words with adjacent consonants

Mathematics

Numbers to 10

Count to and across 100, forwards and backwards, beginning with 0 or 1, or from any given number.

Given a number, identify one more and one less.

Identify and represent numbers using objects and pictorial representations including the number line, and use the language of: equal to, more than, less than (fewer), most, least.

Part-whole within 10

Identify and represent numbers using objects and pictorial representations including the number line.

Read, write and interpret mathematical statements involving addition (+), subtraction (-) and equals (=) signs.

Represent and use number bonds and related subtraction facts within 20.

Addition and subtraction within 10

Read, write and interpret mathematical statements involving addition, subtraction and equals signs. Represent and use number bonds and related subtraction facts within 20.

Add and subtract one-digit and two-digit numbers to 20. Solve one-step problems that involve addition and subtraction, using

concrete objects and pictorial representations, and missing number problems.

2D and 3D shapes

Recognise and name common 2-D and 3-D shapes.

Science

Animals Including Humans – All About Me

Discover the basic parts of the human body. Learn about your eyes and sight.

Learn about your ears and hearing.

Explore the tongue and taste. Explore your sense of touch.

Discover how your nose smells.

Animals Including Humans – All About Animals

Discover animal families.

Learn about the differences between mammals

Learn about the differences between amphibians, reptiles and fish.

Discover the type of food living things eat.

Explore the difference between wild animals and

Explain the characteristics of an animal.

Seasonal Changes

Understand there are 4 seasons. Understand the changes that take place in

Know what the term 'significant individual' means.

Know what significant people from the past lived locally. Know about the impact of a local significant person on our lives

Know about someone famous from your local area that is still alive

(Walt Disney, George Stevenson, Ellen MacArthur and Rosa Parks)

Geography - Why are some places in the world hot and some places

Know that some people live in areas of extreme heat or cold. Know some of the key physical and human features of very hot

Know which is N, E, S and W on a compass.

Know how the world can be represented in 2D form by a map and in 3D form by a globe.

Expressive Arts & Design

To correctly hold and use tools for drawing and painting.

To sketch a self-portrait, drawing facial features with improving accuracy and position. To use drawing and painting materials to create different effects.

To explore and talk about the work of a famous artist. To begin to use primary colours to create secondary colours and vary shades and

tones. (Drawing and painting – Artist Study – Vincent Van Gogh)

DT To join fabrics together using different methods.

To use a template to create my design.

To join two fabrics together accurately. To embellish my design using different stiches, buttons and beads.

Music

My musical heartbeat

Dance, sing and play

How to move in time with a steady beat/pulse.

To copy back simple long and short rhythms with clapping.

To copy back singing simple high and low patterns.

To know and demonstrate the difference between pulse, rhythm and

Who is a Christian and what do

Talk about the fact that Christians believe in God and Jesus. Recognise some Christian symbols.

Talk about some simple ideas about Christian beliefs about God and Jesus.

Re-tell a story that shows what Christians might think about God Make links between what Jesus taught and what Christians

Who is a Muslim and what do they believe? Talk about the fact that Muslims

believe in God and Prophet Muhammad. Ramadan and celebrate Eid-ul-

Re-tell a story about the life of

the Prophet Muhammad. Recognise some objects used by

Computing Technology all around us

To name the main parts of a computer.

To switch on and log into a computer. To use a mouse to click and drag

To use a mouse to open a program and create a picture. To say what a keyboard is used

To type my name on a computer. To save my work and open a file. To use the arrow keys to move the cursor.

To delete letters. **Grouping data**

objects.

To describe objects using labels To match objects to groups and identify the label for a group. To count and group objects. To describe a property of an

To find objects with similar properties.

To describe, record and compare groups of objects.

History - Who are significant people from the past? Teach about the lives of significant individuals in the past, who have

Humanities

contributed to national and international achievements.

Significant historical events, people and places in their locality.

Know about a significant person from the UK that has made a difference to people's lives.

Know where the equator, North Pole and South Pole are on a world map and globe.

PSHE & RSE

Exploring emotions

Recognising a range of feelings in ourselves and other people. Recognising how others show feelings and how to respond.

Recognising that their behaviour can affect others. Communicating feelings to others. Developing simple strategies for

managing feelings. Using words to describe a range of

Bullying matters Recognising their behaviour can affect others.

Listening to others and working cooperatively Identifying that people's bodies can

unkind to them or others, who to tell and what to say. Identifying different types of teasing and bullying, to identify that these are wrong and unacceptable. teasing/bullying if experience or witnessed.

Recognising when people are being

Multi-Skills

Know how to maintain space from my peers Know different ways of moving. Know how to hold a ball securely

when moving and reach a target. Know how to regulate speed of Know how to throw underarm and

catch Know how to shoot in football. Know how to strike with a variety of

Know how aiming can be used to outwit opponents

Movement to music How to form basic shapes How to show tension and extension

How to start and end a gymnastics routine How to travel using different

methods. How to use a ribbon in

performance. How to link balances and travelling. How to perform rolls.

Enrichment- Kindness Curriculum, Black Arts History Week, Anti Bullying Week, Diwali, Harvest, Remembrance Day, Christmas Performance and Christmas Market.